International Journal of Medical Science and Clinical Research Studies

ISSN(print): 2767-8326, ISSN(online): 2767-8342

Volume 03 Issue 05 May 2023

Page No: 839-854

DOI: https://doi.org/10.47191/ijmscrs/v3-i5-11, Impact Factor: 6.597

Perception of Knowledge and Level of Preparedness towards Cardio Pulmonary Resuscitation (CPR) Among Physicians in a Tertiary Care Centre of Eastern India

Mahato J. (MBBS, MEM(GWU-USA)

Consultant (EM&ICU), Kolkata heart lung centre, India

ABSTRACT

ARTICLE DETAILS

INTRODUCTION: Cardiopulmonary resuscitation is the main stay of treatment to revive patient who are in cardiac arrest and traditionally it was conducted under the supervision of emergency, critical care and anesthesia department. Knowledge of CPR and preparedness towards CPR among other specialty remains questionable. It has been observed through there are ample of data from developed countries but there is a paucity of work in developing countries regarding the same.

OBJECTIVE: To assess the knowledge and level of preparedness and to assess the perception towards cardiopulmonary resuscitation among physicians and to determine factors influencing the same and the recommendation for further improvement.

METHODOLOGY: This cross-sectional questionnaire-based study was conducted using a sample of 41 physicians employed in different specialties of Medica super specialty hospital using a pre validated questionnaire for a period of 12 months. Fischer exact test or Chi Kolmogorove -Smirnov analysis has been used to check if data is following the normal distribution. Pearson's correlation analysis or Spearman's rank correlation analysis has been used to assess correlation between two variables.

RESULT : 41 physicians responded among 80 contacted (n=41,response rate= 51.25%).In our study The mean age of the participants was 39.46 (±9.01) years with a median of 38 years. The age ranged from 2564 years. 75.6% of the respondents were males. Major group of participants are belonged to emergency medicine (29.3%) followed by non-interventional cardiology.43.9% of study populations are holding doctor level medical degree.39% of study population is holding ACLS /BLS certification. 100% of physician of study population are being aware of importance of CPR and 73.2% are keen to take part in CPR awareness programme. Most of the physicians (75.6%) believe teaching and mastering CPR intervention should be made mandatory to all medical undergraduates. There was no significant association of specialty, highest qualification, years of experience or presence of ATLS certification with score on question regarding main purpose of CPR. There was a significant association of score on this question with presence of ACLS/BLS Certification, with all respondents who possessed ACLS/BLS certification answering all options correctly.

CONCLUSION :The study showed variable level of perception of knowledge and level of preparedness towards cardiopulmonary resuscitation among physicians and there are no single variable or determined factor for above. Though the study indicates there is correlation between the ACLS/BLS/ALS certification and knowledge of CPR further study and evaluation is needed in context of developing countries. It is **also recommended a** refresher course intending towards last years of medical school would be beneficial regarding knowledge of CPR.

KEYWORDS: 'Cardio pulmonary resuscitation ', 'physician', 'knowledge', 'preparedness', ' perception ', 'factors',

Published On: 08 May 2023

Available on: https://ijmscr.org/

INTRODUCTION

Life threatening events including sudden cardiac death (SCD) may occur to anyone anytime and anywhere. Sudden cardiac death (SCD) is defined by the World Health Organization (WHO) as that condition which occurs within the first 24 hours after the symptoms onset¹ however there is .marked variability of time frame for describing sudden cardiac arrest. Sudden cardiac arrest is a significant problem occurring all over the world and accounted for 15-20% of all mortality.² More than 30 millions sudden cardiac death occurs all over the world with success rate less than 8%.³ There may be various aetiologies behind the event like ventricular tachyarrhythmia, brady arrhythmia, electrolyte abnormalities, genetic predisposition, hypoxia and others ⁴,however the terminal care remains same in spite of variant aetiology.

All over the world cardio-pulmonary resuscitation (CPR) is the mainstay of intervention for cardiac arrest victim and physicians should have basic minimum knowledge about CPR to save life of patient. In 1992 international committee on resuscitation99(ILCOR) was formed and AHA introduced first CPR course on 2005.In a recent systemic review, Myke s et al showed that 38.6% of the patients of age 70 years or more had return of spontaneous circulation in case of sudden cardiac arrest who received CPR. However 50% of patient survived on initial resuscitation died during hospital stay. The pooled survival to discharge after intra hospital CPR was 18.7 %(patients between 70 and 79 years old), 15.4% (patients between 80 and 89 years old) ,11.6%(patients of 90 years and older)⁵

In India classical training of CPR has never been included in undergraduate as well as post graduate programme. A previous study done in tertiary care hospital in south India indicates that knowledge about basic life support among medical, dental, nursing students, interns and residents are not optimal⁶.Another study done among medical students in south sub coastal India showed there is a need of education regarding CPR and BLS and it should be taught early in the curriculum⁷. Though CPR is an emergent life saving procedure during care of cardiac arrest victims in both intra and out of hospital settings, the knowledge of CPR remains questionable among physician⁸.In a previous study done in city of Salvador (Brazil) it was showed that those who attended ACLS training have higher knowledge than and cardiologist who attended ACLS training were giving better care to cardiac arrest patient in comparison to other speciality taken together9

A study conducted in Japan in which a total of 1132 (47%) completed the questionnaires concluded that for their families and friends only 13% of them willing to attempt bystander CPR. For strangers the percentage has come down to 7% only. It was shown that there is a positive correlation between

CPR training, experience in CPR procedure and willingness for bystander CPR¹⁰. Another study that was published in The new England journal of medicine concluded that "the survival rates in study are significantly higher than the most optimistic survival rates in the medical literature, and the portrayal of CPR on television may lead the viewing public to have an unrealistic impression of CPR and its chances for success"¹¹. So physician who intended to give CPR should explain the patient's relatives the consequence and the success rate. It is always being shown as highly effective and successful in films and television however ground reality differs depending on clinical conditions, time of CPR initiation and appropriate delivery of high quality CPR which requires basic knowledge, ability and intends to perform.

The basic aim of the study is to assess the perception of knowledge, level of preparedness and attitude of physicians towards CPR as competency is never been possible without the above. Moreover in tertiary care physicians are more inclined towards their own specialities and sub specialities which may add more complexity. In a previous study it has been concluded that the physicians working at emergency and anaesthesia achieved highest score¹².

Mani G, Annadurai et al. has done a study on medical students of Tamilnadu to assess the knowledge of basic life support on2014 and the study reveals inadequate knowledge and practices related to BLS among students. The differences in knowledge and attitudes among students, depending on the year of study, point to the need for frequent refresher training and motivation of students¹³

Another study done at Salvador, Brazil regarding general knowledge of emergency physician for care of cardiac arrest patient showed theoretical knowledge on CPR was higher among physicians who had attended the ACLS course, as opposed to those who had attended the ATLS course. Cardiologists who had attended the ACLS demonstrated a higher theoretical on the care of cardiac arrest patients when compared to physicians from other specialties taken as whole– Internal Medicine, Surgery, and Orthopaedics¹⁴

In Ethiopia another study has been done among university medical students regarding knowledge, attitude and practice of cardio pulmonary resuscitation showed clinical year students had a better knowledge, attitude and practice score towards CPR. Overall, however, the majority of students' knowledge, attitude and practices toward to CPR in Jimma University were not sufficient, and safe enough¹⁵.

Another study done at Jamaica West Indies showed Physician Knowledge of CPR protocols were below optimal level and current certification levels were low. Increased training and recertification is necessary to improve physician knowledge which is expected to result in improved performance of \mbox{CPR}^{12}

In Bangalore city (India) a study was done for assessment of Knowledge and attitude of cardio pulmonary resuscitation among dental interns and post graduate students showed study population had average knowledge about BLS¹⁶.

Study done at Osun state Nigeria showed most of the medical practitioners in Osun State were not knowledgeable about cardiopulmonary resuscitation and defibrillation. Few with the knowledge were from the tertiary institutions. Therefore there is a need for the creation of more awareness within medical practitioners, especially among those outside tertiary health facilities¹⁷. Another study done In Israel suggested that primary care physicians are under prepared to imitate life saving services including CPR and step should be taken to rectify the situation though a larger study was also recommended to access further¹⁸

A recent study done in Egypt among medical students showed that the average knowledge is poor. Introduction to BLS course in undergraduate curriculum is must to increase the knowledge about BLS. A total of 823 medical students with the mean age of 20.3 ± 2.7 years, completed the questionnaire (463 and 360 in academic and clinical years, respectively). About 72% and 84% of students failed to recognize the proper location of chest compression in adults and infants respectively. Moreover, the majority (80%) did not know how to initiate rescue breathing in infants. Only 18% of students correctly recognized early signs of shock and only 22% knew how to treat patients with myocardial infarctions. It was concluded that being in clinical years, previous BLS training or practical experience were significantly associated with higher BLS knowledge scores (p < 0.001)¹⁹.In an study done at Riyadh, of Saudi Arabia regarding the impact on the attitudes of health-care workers toward cardiopulmonary resuscitation and defibrillation concluded that repeated educational courses improve attitude towards CPR performance and use of defibrillation²⁰. In another study done in Denmark (2017), in total, 93 physicians (53% male) from 45 hospitals participated in the study with median age of 34 (inter quartile range: 30-39) years. Participants were medical students working as locum physicians (5%), physicians in training (79%) and consultants (16%), and median postgraduate clinical experience was 48 (19-87) months. Most respondents (92%) felt confident in treating cardiac arrest victims, while fewer respondents felt confident in performing endo-tracheal intubation (41%) and focused cardiac ultrasound (39%) during cardiac arrest. Median time since last CPR training was 4 (2-10) months, and 48% had completed European Resuscitation Council (ERC) Advanced Life Support course. The majority (84%) felt confident in terminating resuscitation; however, only 9% were able to state the ERC guidelines about it.21

Similar study was done at north eastern part of India among junior doctors and interns showed study population have scored poorly as compared to trained participants in theoretical knowledge and practice of BLS (24.36 % and 53.45% versus 9.25 % and 24.07%) respectively. The mean score for both theoretical knowledge and practice of BLS for trained students was higher than that of the other participants and the statistical difference was highly significant(<0.0001).Most of the participants both trained and untrained group) were having very good attitude towards BLS²²

METHDOLOGY

Ethical approval was obtained from the ethics committee of the tertiary care hospital where the proposed study was carried out: Department of Emergency Medicine Medica Hospital ,Kolkata, India . The study was designed as a selfreported, cross-sectional, survey based close ended questionnaire study. The questionnaire designed to elicit information about

A) General questions to know the importance of cardiopulmonary resuscitation (CPR) in clinical practice

B). Indications, Methods and Effectiveness of Cardiopulmonary Resuscitation

Some questions were in the multiple choice format, others were close-ended,. Statistical software SPSS version 23 has been used for the analysis. Data have been charted in MS excel spread sheets and analysis has been carried out through statistical tools. Procedures of the data analysis included transcription, preliminary data inspection and interpretation. Groups were being compared by demographic characteristics. Data has expressed as mean \pm S.D. depending on distribution of data and as percentage. Sample size was calculated based on previous studies^{12,13,14.15}

DATA COLLECTION

The study was done within Medica Super specialty hospitals in India which have fully operational multispecialty department from March 2018 to February 019. By doing this study in this hospital which has interacting multi and super speciality with consultants of other specialties, It is thought that a proper and genuine feedback can be obtained from physicians about the perception and level of preparedness among physicians towards cardiopulmonary resuscitation working in tertiary care hospital in eastern India & about the factors that influence it in our country. A computer generated randomised employee number of 80 physician were generated and being contacted with pre validated questioner and out which 41 have replied (n=41respone rate=51%).

Inclusion criteria:

Physicians of different specialty who are working in the mentioned tertiary care hospital in clinical capacity and having experience more than 1 year which includes clinical

director, consultant, associate and attending consultants, senior registrars and medical officers.

Exclusion criteria

Physicians having less than 1 year experience and those who are working in lab services and administrative capacity.

STATISTICAL ANALYSIS AND RESULT

For statistical analysis the questions have been divided into two main parts. First one only contains demographic data and second one has three parts:

.A) This part represents the general statement regarding the importance of CPR and it consists of 8 questions and the

response was recorded as yes/no/do not know. B) It consists of 4 questions and the main aim to assess the knowledge about main goal and accuracy of cardiopulmonary resuscitation (CPR)intervention in which multiple options are given and any number of options can be chosen C)part consists of 14 question in which response has been recorded as yes/no/ do not know .and a scoring system along with association of demographic data was being used to recognise the cognitive assessment regarding CPR.

All computations and statistical analysis are done using MS Excel.

Table 1. Age Distribution of the Participants

	Mean	Median	SD	Minimum	Maximum
Age (Years)	39.46	38.00	9.01	25	64

The mean age of the participants was 39.46 (±9.01) years with a median of 38 years. The age ranged from 25-64 years.

Gender	Frequency	Percentage
Males	31	75.6%
Females	10	24.4%

Table 2. Gender Distribution of the Participants

75.6% of the respondents were males.

Table 3. Distribution of the Participants According to Specialty

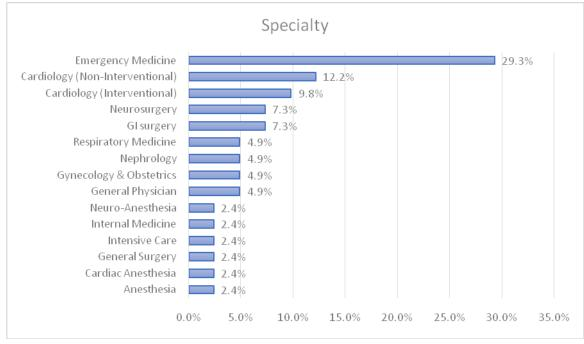


Table 4. Distribution of the Participants According to Highest Qualification

The majority of the participants (43.9%) held a doctoral/equivalent qualification.



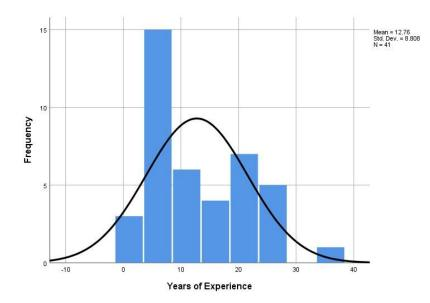
Table 5. Distribution of the Participants According to Years of Experience

		Mean	Median	SD	Minimum	Maximum
Y	ears of Experience	12.76	10.00	8.81	1	35

The mean years of experienceof the participants was 12.76 (±8.81) years with a median of 10 years. The years of experienceranged

ACLS/BLS Certification	Frequency	Percentage
Present	16	39.0%
Expired	1	2.4%
Absent	24	58.5%

from 1-35 years.



ATLS Certification	Frequency	Percentage
Present	8	19.5%
Expired	2	4.9%
Absent	31	75.6%

 Table 6. Distribution of the Participants According to ACLS/BLS Certification

Majority of the respondents (58.5%) did not have ACLS/BLS certification.



Table 7. Distribution of the Participants According to ATLS Certification

Majority of the respondents (75.6%) did not have ATLS certification.

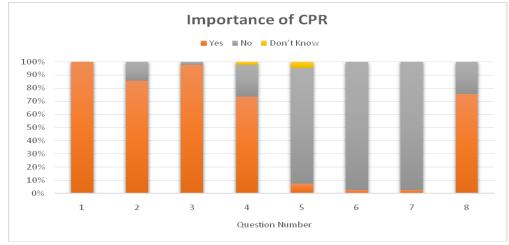


Table 8. Response to the General Statements Regarding the Importance of Cardiopulmonary Resuscitation in Clinical Practice (n = 41)

O No	Orrestian	Yes	5	No		Don't Know	
Q. No.	Question	Ν	%	Ν	%	N	%
1	I am aware about importance of CPR in clinical practice	41	100.0 %	0	0.0%	0	0.0%
2	According to me, knowledge about correct CPR procedure is mandatory to all health care professionals, and it should be made compulsory		85.4 %	6	14.6 %	0	0.0%
3	I believe CPR is a basic emergency need for the betterment of mankind and health status	40	97.6 %	1	2.4%	0	0.0%
4	I would like to participate in CPR awareness programs and have lifesaving experience	30	73.2 %	10	24.4 %	1	2.4%

5	I believe CPR procedures are arduous, unethical, incorrect and purely inhuman	3	7.3%	36	87.8 %	2	4.9%
6	Rather than being beneficial, it is more harmful to the patients	1	2.4%	40	97.6 %	0	0.0%
7	Conducting CPR is simply a waste of manpower and time	1	2.4%	40	97.6 %	0	0.0%
8	Teaching and mastering CPR intervention should be made mandatory to all medical undergraduates	31	75.6 %	10	24.4 %	0	0.0%

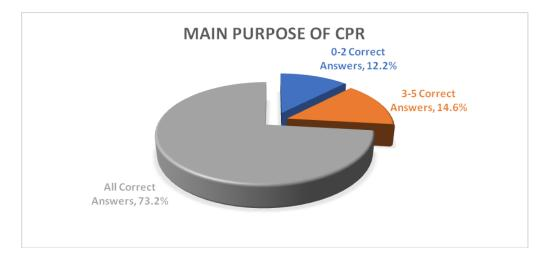
The above table summarizes the response to the general statements regarding the importance of cardiopulmonary resuscitation in clinical practice (n = 41).



		Ma	in Purpose	Purpose of CPR					•			
Participant Characteristics		0-2 Correct Answers				All Correct Answers			Total	ChiSc Test	ChiSquare Test	
		Ν	%	N	%	N	%	N	%	χ2	р	
	Emergency Medicine	1	8.3%	2	16.7%	9	75.0%	12	100.0%	5.35 3		
Specialty	Cardiology	0	0.0%	0	0.0%	9	100.0%	9	100.0%		0.25 3	
	Others	4	20.0%	4	20.0%	12	60.0%	20	100.0%		3	
Highest Qualification	Graduate	3	25.0%	2	16.7%	7	58.3%	12	100.0%	3.77 9	0.43 7	
	Post-Graduate	0	0.0%	2	18.2%	9	81.8%	11	100.0%			
Quanneation	Doctoral/Equivalent	2	11.1%	2	11.1%	14	77.8%	18	100.0%			
	1-5 Years	1	8.3%	3	25.0%	8	66.7%	12	100.0%		0.13 5	
Years of Experience	6-10 Years	0	0.0%	0	0.0%	11	100.0%	11	100.0%	7.02		
Experience	>10 Years	4	22.2%	3	16.7%	11	61.1%	18	100.0%			
ACLS/BLS	Yes	0	0.0%	0	0.0%	17	100.0%	17	100.0%	10.64	0.00	
Certification	None	5	20.8%	6	25.0%	13	54.2%	24	100.0%	9	5	
ATLS	Yes	0	0.0%	1	10.0%	9	90.0%	10	100.0%	2.31	0.31	
Certification	None	5	16.1%	5	16.1%	21	67.7%	31	100.0%	9	4	
	Total	5	12.2%	6	14.6%	30	73.2%	41	100.0%		-	

Table9.AssociationofVariousParticipantCharacteristicswithScoreonQuestionAboutMainPurpose of CPR

There was no significant association of Specialty, Highest Qualification, Years of Experience or presence of ATLS certification with score on question regarding main purpose of CPR. There was a significant association of score on this question with presence of ACLS/BLS Certification, with all respondents who possessed ACLS/BLS certification answering all options correctly.



			Correct O	rder of (CPR		T ()	Chi-Square		
Participant	Characteristics		САВ		ABC		Total	Test		
		Ν	%	Ν	%	Ν	%	χ2	р	
	Emergency Medicine	11	91.7%	1	8.3%	12	100.0%			
Specialty	Cardiology	9	100.0%	0	0.0%	9	100.0%	2.477	0.290	
	Others	20	100.0%	0	0.0%	20	100.0%			
1	Graduate	11	91.7%	1	8.3%	12	100.0%	2.477		
Highest Qualification	Post-Graduate	11	100.0%	0	0.0%	11	100.0%		0.290	
Quanneation	Doctoral/Equivalent	18	100.0%	0	0.0%	18	100.0%			
Years of	1-5 Years	11	91.7%	1	8.3%	12	100.0%	0.477	0.200	
Experience	6-10 Years	11	100.0%	0	0.0%	11	100.0%	2.477	0.290	
	>10 Years	18	100.0%	0	0.0%	18	100.0%			
ACLS/BLS	Yes	17	100.0%	0	0.0%	17	100.0%	0.726	0.204	
Certification	None	23	95.8%	1	4.2%	24	100.0%		0.394	
ATLS	Yes	10	100.0%	0	0.0%	10	100.0%	0 221	0.5(5	
Certification	None	30	96.8%	1	3.2%	31	100.0%		0.565	
	Total	40	97.6%	1	2.4%	41	100.0%	-		

There was no significant association of Specialty, Highest Qualification, Years of Experience, presence of ACLS/BLS certification, or presence of ATLS certification with score on question regarding correct order of CPR

		Ventilati	ion/Compressio	n Ratio				Chi-Squa	
Participant C	Characteristics	0-2 Cori	rect Answers	All C	orrect Answers	Total		Test	
		Ν	%	Ν	%	N	%	χ2	р
	Emergency Medicine	1	8.3%	11	91.7%	12	100.0%		
Specialty	Cardiology	1	11.1%	8	88.9%	9	100.0%	1.761	0.415
	Others	5	25.0%	15	75.0%	20	100.0%		
	Graduate	1	8.3%	11	91.7%	12	100.0%	0.994	
Highest Qualification	Post-Graduate	2	18.2%	9	81.8%	11	100.0%		0.608
Quanneation	Doctoral/Equivalent	4	22.2%	14	77.8%	18	100.0%		
	1-5 Years	4	33.3%	8	66.7%	12	100.0%		
Years of Experience	6-10 Years	1	9.1%	10	90.9%	11	100.0%	3.188	0.203
Experience	>10 Years	2	11.1%	16	88.9%	18	100.0%		
ACLS/BLS	Yes	1	5.9%	16	94.1%	17	100.0%	2.5(0)	0.100
Certification	None	6	25.0%	18	75.0%	24	100.0%	2.569	0.109
ATLS	Yes	2	20.0%	8	80.0%	10	100.0%		
Certification	None	5	16.1%	26	83.9%	31	100.0%	0.080	0.777
Total	1	7	17.1%	34	82.9%	41	100.0%	-	-

ON QUESTION ABOUT VENTILATION/COMPRESSION RATIO

There was no significant association of Specialty, Highest Qualification, Years of Experience, presence of ACLS/BLS certification, or presence of ATLS certification with score on question regarding Ventilation/Compression Ratio.

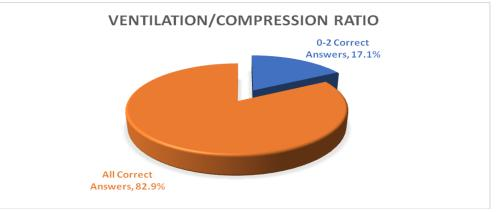


 Table 12. Association of Various Participant Characteristics with Score on Question About Recommended Procedure for

 Chest Compression

Participant Characteristics		Reco	Recommended Procedure for Chest Compression								
		0-2 Answ			3-5 Correct Answers		All Correct Answers		Total		luare
		Ν	%	Ν	%	Ν	%	Ν	%	χ2	р
	Emergency Medicine	2	16.7%	0	0.0%	10	83.3%	12	100.0%	25.6 8	<0.00
Specialty	Cardiology	0	0.0%	7	77.8%	2	22.2%	9	100.0%		1
	Others	0	0.0%	2	10.0%	18	90.0%	20	100.0%	1	

Highest Qualification	Graduate	2	16.7%	0	0.0%	10	83.3%	12	100.0%		
	Post-Graduate	0	0.0%	1	9.1%	10	90.9%	11	100.0%	13.8 5	0.00 8
	Doctoral/Equivalent	0	0.0%	8	44.4%	10	55.6%	18	100.0%	5	0
	1-5 Years	2	16.7%	4	33.3%	6	50.0%	12	100.0%		
Years of Experience	6-10 Years	0	0.0%	3	27.3%	8	72.7%	11	100.0%	8.13	0.08
Experience	>10 Years	0	0.0%	2	11.1%	16	88.9%	18	100.0%		/
ACLS/BLS	Yes	0	0.0%	2	11.8%	15	88.2%	17	100.0%		0.15 8
Certification	None	2	8.3%	7	29.2%	15	62.5%	24	100.0%	- 3.690	
ATLS Certification	Yes	0	0.0%	1	10.0%	9	90.0%	10	100.0%	2.01	0.36
	None	2	6.5%	8	25.8%	21	67.7%	31	100.0%	8	5
	Total	2	4.9%	9	22.0%	30	73.2%	41	100.0%	-	

There was a significant association between the specialty and highest qualification of the respondent and score on question about recommended procedure for chest compression. There was no association between the scores on this question and other characteristics

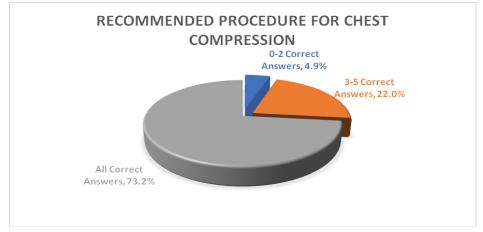


 Table 13. Response to the statements regarding the indications, methods and effectiveness of cardiopulmonary resuscitation (Cognitive Assessment)

Q. No.		Tru	True		lse	Don't	t Know	
	Question	N	%	N	%	N	%	
1	CPR is an emergency procedure which is attempted in an effort to return life in cardiac arrest	4 1	100.0 %	0	0.0%	0	0.0%	
2	It has to be attempted always inside of a hospital not outside	6	14.6 %	3 5	85.4 %	0	0.0%	
3	CPR is generally only effective if performed within 6–7 minutes of the stoppage of blood flow to vital organs	3 3	80.5 %	8	19.5 %	0	0.0%	
4	Artificial respirations are more appropriate than CPR, if a person is not breathing but has palpable pulse (i.e., respiratory arrest)	3 0	73.2 %	1 1	26.8 %	0	0.0%	
5	On average, 85–90% of people who receive CPR survive if conducted by experienced personnel	3 5	85.4 %	6	14.6 %	0	0.0%	
6	The brain may sustain damage after blood flow has been stopped for about 4 mins and irreversible damage after about 7 mins	3 5	85.4 %	4	9.8%	2	4.9%	

7	According to the recent survey people with no connection to the victim are more likely to perform CPR than a member of their family		58.5 %	0	0.0%	17	41.5%
8	CPR is generally continued until the person regains return of spontaneous circulation or is declared dead	3 8	92.7 %	2	4.9%	1	2.4%
9	Defibrillator is an electrical device used as shock to the heart and needed to restore a viable or "perfusing" heart rhythm	4 0	97.6 %	1	2.4%	0	0.0%
10	Compression-only CPR by the lay public is recommended to an adult having cardiac arrest out of hospital	4 0	97.6 %	1	2.4%	0	0.0%
11	The survival rate is very high if immediate CPR is done followed by defibrillation within 3–5 minutes of sudden cardiac arrest	3 7	90.2 %	4	9.8%	0	0.0%
12	Compression-only CPR is less effective in children than in adults, as cardiac arrest in children is more likely to have a non-cardiac cause		95.1 %	2	4.9%	0	0.0%
13	It is always better to be calm and contented while conducting CPR rather than look frightened	3 3	80.5 %	5	12.2 %	3	7.3%
14	CPR is often severely misrepresented in movies and television as being highly effective in resuscitating a person who is not breathing and has no circulation		85.4 %	2	4.9%	4	9.8%

The above table summarizes the response to the statements regarding the indications, methods and effectiveness of cardiopulmonary resuscitation (cognitive assessment).

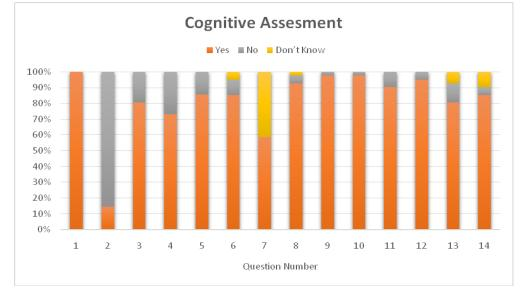



Table 14. Association of Various Participant Characteristics with Score on Cognitive Assessment Questionnaire

Participant Characteristics			re on C estionnaire	0	e Assessm	ent	Total	Chi-Square	
		≤11	≤11				1000	Test	
		N	%	N	%	Ν	%	χ2	р
	Emergency Medicine	5	41.7%	7	58.3%	12	100.0%	0.877	0.645
Specialty	Cardiology	2	22.2%	7	77.8%	9	100.0%		
	Others	7	35.0%	13	65.0%	20	100.0%		
	Graduate	7	58.3%	5	41.7%	12	100.0%	9.006	0.011

	Post-Graduate	0	0.0%	11	100.0%	11	100.0%		
	Doctoral/Equivalent	7	38.9%	11	61.1%	18	100.0%		
Years of	1-5 Years	4	33.3%	8	66.7%	12	100.0%	0.415	0.813
Experience	6-10 Years	3	27.3%	8	72.7%	11	100.0%		
	>10 Years	7	38.9%	11	61.1%	18	100.0%		
ACLS/BLS	Yes	3	17.6%	14	82.4%	17	100.0%		0.0(1
Certification	None	11	45.8%	13	54.2%	24	100.0%	-3.516	0.061
ATLS Certification	Yes	2	20.0%	8	80.0%	10	100.0%	1 1 7 7	0.070
	None	12	38.7%	19	61.3%	31	100.0%	-1.177	0.278
Total		14	34.1%	27	65.9%	41	100.0%	-	•

There was a significant association of score on cognitive assessment questionnaire and highest qualification, but not with other respondent characteristics.



DISCUSSION

Code blue team is reality in each and every capable hospitals who are giving tertiary level of care, so intra hospital cardiac arrest is evident .Though as per AHA guideline intra and out of the hospital cardiac arrest followed different chain of survival, however CPR is always remain the main stay of treatment. There are numerous study done on CPR knowledge among heath care provider in developed country with optimistic result , data are limited for developing country and few of the studies that has been done indicate a dismissal outcome.

Study among south Asian physicians showed that Sixty percent of them reported that they know to operate an automated external defibrillator (AED), and 38% had attended AED training. 36% were willing to perform mouth-to-mouth ventilation during CPR, and 53% preferred chest compression-only resuscitation (CCR) to standard CPR. It was found those aged 50 years were more likely to be trained in basic cardiac life support (BCLS) (P 0.001) and advanced cardiac life support (P = 0.005) or to have ever attended to a

patient with cardiac arrest(P = 0.007).Female physicians tended to agree that all clinics should have AEDs

(P = 0.005) and support legislation to make AEDs compulsory in clinics (P=0.001). It was found that a large proportion of physicians who were trained in BCLS (P = 0.006) were willing to perform mouth-tomouth ventilation²³.

Another study done at Karachi (2019) concluded there is a lack of knowledge of CPR among healthcare professionals, particularly regarding the updates made in the 2015 American Heart Association (AHA) guidelines. However, an overall positive attitude was observed. In this study it was concluded majority of the doctors were unaware of the revised rate and depth of chest compressions. (65.6% and 75.8% respectively). While many know the abbreviations of BLS and CPR(96.55% and 95.4%, respectively), 56.5% did not know what automated external defibrillator (AED) stand for. CPR was preferred over chest compression-only resuscitation (CCR) by 91.6%.²⁴

Study done in port moresby hospital (Papua New Guinea) assessed the knowledge of physician regarding CPR concluded that Knowledge of CPR in this study population

was uneven and overall inadequate. In this study only 59% of respondents knew that basic CPR was a priority over intubation. 83% knew the correct compression: ventilation ratio for children but 44% knew this for adults. 38% knew the correct compression rate for children and 33% for adults²⁵. Another study done by Bhatnagar, et al about: Resuscitation: Knowledge in young doctors showed that The average overall score was 25.58 (\pm 5.605) marks out of a maximum of 40 marks in pre-test, i.e., 63.97% and improved to 33.88 (\pm 3.38) marks in post test, i.e., 84.74%. After 6 months in the residual knowledge test, the score declined to 26.96 (\pm 6.09) marks, i.e., 67.4% and concluded that CPR training program being conducted was adequately efficacious, but a refresher course after 6 months could help taking the knowledge and skills acquired by PG students a long way²⁶.

RESULT

In our study 41 physicians responded out 80 who have been contacted (response rate 51.25%) out Of which 75.6% were male. Age distribution among study population showed that the mean age of the participants was $39.46 (\pm 9.01)$ years with a median of 38 years. The age ranged from 25-64 years. About the speciality involved it was found that large portion of study population are consist of physicians from emergency medicine (29.3%), cardiology (interventional)(9.8%) and non interventional cardiology (12.2%). As for qualification it was found that 43.9% holding doctoral level of medical degree and 26.8% are holding masters degree. 29.3% of study population is graduate in medical science. The mean years of experience of the participants was 12.76 (±8.81) years with a median of 10 years. The years of experience ranged from 135 years. Majority of the respondents (58.5%) did not have ACLS/BLS certification and 2.4% has expired certification status. Majority of the respondents (75.6%) did not have ATLS certification. 100% of study population are aware of importance of CPR in clinical practice though 14.6% do not believe that CPR knowledge should be made mandatory.97.6% recognised that CPR is a basic emergency procedure.73.2% of population are interested to take part in CPR awareness programme.7.3% believe CPR is unethical and whereas 2.4% concluded CPR as harmful and waste of time and manpower.75.6% recommended CPR as a training programme for undergraduate students.

Regarding the response obtained as answer of main purpose of CPR it was correlated with speciality, years of experience, ACLS/BLS certification ,ATLS certification. For speciality comparison it was found statistically non significant(x^2 =6.353 and p=0.253), however there statistically significant correlation between ACLS/BLS certification and knowledge about main purpose of CPR and effectiveness of it. Ultimately our study concluded that there was no significant association of sspecialty, highest qualification, years of eexperience or presence of ATLS certification with score on question regarding main purpose of CPR. There was a significant association of score on this question with presence of ACLS/BLS Certification, with all respondents who possessed ACLS/BLS certification answering all options correctly.

There was no significant association of speciality, highest qualification, years of eexperience, presence of ACLS/BLS certification, or presence of ATLS certification with score on question regarding correct order of CPR though 2.4% answered as sequence of ABC as correct option. There was no significant association of sspecialty, highest qualification, years of experience, presence of ACLS/BLS certification, or presence of ATLS certification with score on question regarding vventilation /ccompression Ratio and 17.1% were unable recognise all correct option. There was a significant association between the specialty and highest qualification of the respondent and score on question about recommended procedure for chest compression with p value of 0.001 and 0.006 respectively. However there is no association with other factors like ACLS/BLS/ATLS certification or years of experience.73.2% of study population responded correctly regarding the procedure of chest compression. There was a significant association of score on cognitive assessment questionnaire and highest qualification with p value of 0.011, but not with other respondent characteristics . Regarding the effectiveness of CPR 100% recognised that CPR is an emergent procedure which is attempted to return life.85.4% correctly recognised that CPR can be initiated at out of the hospital. 80.5% has given correct answer regarding the time frame of initiation of CPR and its effectiveness.92.7% of physician agreed that during CPR should be continued until return of spontaneous circulation or declared dead.97.8% recognised defibrillator as import apparatus in CPR. 95.1% of study population has recognised that compression only CPR would be less effective in children as most of the paediatric cardiac arrest are of non cardiac causes. More than 80% physician preferred to remain calm and contended while conducting CPR rather than look frightened and 85.4% believe CPR is often severely misrepresented in movie and television.

CONCLUSION

The study showed variable level of perception of knowledge and level of preparedness towards cardio pulmonary resuscitation among physicians and there are no single variable or determined factor for above.

being able to answer basic questions correctly and more than 70% are interested to take part in CPR awareness programme. All the participant are able to recognise importance of CPR however there is marked variability in response regarding the purpose of CPR, depth of chest compression, compression ventilation ratio. Most of them have agreed regarding the importance of mandatory CPR education and its inclusion in undergraduate curriculum.

. Though the study indicates there is correlation between the ACLS/BLS/ALS certification and knowledge of CPR further

study and evaluation is needed in context of developing countries. It is also recommended a refresher course intending towards last years of medical school would be beneficial regarding knowledge of CPR. 80.5% has given correct answer regarding the time frame of initiation of CPR and it effectiveness.92.7% of physician agreed that during CPR should be continued until return of spontaneous circulation or declared dead.97.8% recognised defibrillator as import apparatus in CPR. 95.1% of study population has recognised that compression only CPR would be less effective in children as most of the paediatric cardiac arrest are of non cardiac causes.

It is concluded that perception towards CPR is optimal as most of study population are able to answer the basic question correctly, however regarding actual procedure of CPR response are variable.

RECOMMANDATION

It is recommended that a structured training programme about CPR will be beneficial to physicians and undergraduate medical students both for optimal perception of knowledge regarding CPR and it preparedness. Also in context of developing country further research is needed among physicians and health care providers regarding knowledge of CPR with larger population size. A training programme initiated by medical council should be made mandatory for physicians irrespective of speciality. There should be more awareness programme regarding CPR for physicians, medical students and public.

SOURCE OF FUNDING

Nil

ETHICAL COMMITTEE APPROVAL

Ethical committee approval was taken from local ethical committee Medica hospital, Kolkata

REFERENCES

- I. WHO Scientific Group on Sudden Cardiac Death & World Health Organization.(1985) Sudden cardiac death : report of a WHO scientific group [meeting held in Geneva from 24 to 27 October 1984
- II. Gillum RF, Geographic variation in sudden coronary death. Am Heart J. 1990; 119:380–9 3. Josephson ME, Wellens HJJ.Implantable defibrillators and sudden cardiac death. Circulation. 2004;2685–91
- III. Jamie I. Vandenberg et al. Recent advances in understanding and prevention of sudden cardiac death, F1000Research 2017, 6(F)1000 Faculty Rev):1614(Last updated: 31 AUG 2017)
- IV. Myke s et al, The chance of survival and the functional outcome after in-hospital cardiopulmonary resuscitation in older people: a

systematic review, Age and Ageing, Volume 43, Issue 4, July 2014, Pages 456–463

- V. <u>Akshatha Rao Aroor</u> et al, Awareness about basic life support and emergency medical services and its associated factors among students in a tertiary care hospital in South India, <u>J Emerg Trauma Shock</u>. 2014 Jul-Sep; 7(3): 166–169
- VI. Harsha kumar H et al, A cross-sectional study on awareness and perception about basic life support/ cardio-pulmonary resuscitation among undergraduate medical students from coastal South India, International Journal of Medicine and Public Health, Jul-Sep 2013 | Vol 3 | Issue 3
- VII. Chandrasekaran S, Kumar S et. al. Awareness of basic support among medical, dental and nursing students and doctors, Indian Jour of Anaes 2010 March 54(2) 121-6
- VIII. NivaldoMenezes Filgueiras Filho et al Assessment of General Knowledge of Emergency Physicians from Hospitals of the City of Salvador (Brazil) on the Care of Cardiac Arrest Patients, Arq Bras Cardiol 2006; 87: 579-585
 - IX. NobuoKuramoto, Takeshi Morimoto et al, Public perception of and willingness to perform bystander CPR in Japan, Resuscitation <u>Volume 79, Issue 3</u>, December 2008, Pages 475-481
 - X. <u>Diem SJ</u>, et al Cardiopulmonary Resuscitation on Television — Miracles and Misinformation, <u>N Engl</u> <u>J Med.</u> 1996 Jun 13;334(24):1578-82.
 - XI. P Howell, I Tennant et al, Physicians knowledge of cardiopulmonary resuscitation guidelines and current certification status in West Indies , Jamaica, West Indies journal of Medical Sc V.63(7); 2014 Dec
- XII. Mani G.1, Annadurai K. et al A cross-sectional study to assess knowledge and attitudes related to Basic Life Support among undergraduate medical students in Tamil Nadu, Prog Health Sci 2014, Vol 4, No1
- XIII. FilgueirasFilho et al. Assessment Of The General Knowledge Of Emergency Physicians From hospitals Of The City Of SalvAdor (Brazil) On The Care Of Cardiac Arrest Patients, Arq Bras Cardiol 2006; 87 : 579-585
- XIV. WedajoTsegaye, Million Tesfaye et al Knowledge, Attitude and Practice of Cardiopulmonary Resuscitation and Associated Factors in Ethiopian University Medical Students J Gen PractVolume 3 • Issue 4 • 1000206 ISSN: 2329-9126 JGPR, J Gen Pract Volume 3, Issue 4 • 1000206
- XV. Narayan et al Assessment of knowledge and attitude about basic life support among dental interns and postgraduate students in Bangalore city, India, world J Emerg Med, Vol 6, No 2, 2015

- XVI. Olajumoke To Afolayan Jm et al Cardiopulmonary Resuscitation- Knowledge, Attitude& Practices In Osun State, Nigeria , Journal Of The West African College Of Surgeons Volume 2 No 2, April – June 2012
- XVII. Sharon et al Cardiopulmonary arrest in primary care clinics: more holes than cheese: a survey of the knowledge and attitudes of primary care physicians regarding resuscitation, Einav et al. Israel Journal of Health Policy Research 2017) 6:22
- XVIII. Esraa Ghanem et al Awareness of Basic Life Support among Egyptian Medical Students; a Cross-Sectional Study, Emergency. 2018; 6 (1): e36
 - XIX. Abolfotouh et al Impact of basic life-support training on the attitudes of health-care workers towards cardio pulmonary resuscitation and defibrillation.. BMC Health Services Research (2017) 17:674
 - XX. Kasper G Lauridsen et al, Clinical experience and skills of physicians in hospital cardiac arrest teams in Denmark: a nationwide study, Open Access Emergency Medicine 2017:9 37–41
 - XXI. Md. Yunus, Animesh Mishra et al, Knowledge, attitude and practice of basic life support among

junior doctors and studentsin a tertiary care medical institute International Journal of Research in Medical Sciences | December

- XXII. Marcus EH Ong et al, Knowledge and attitudes towards cardiopulmonary resuscitation and defibrillation amongst Asian primary health care physicians ,Open AccessEmergency Medicine 2009:1 11–202015 | Vol 3 | Issue 12
- XXIII. ²(Aamina Majid , Momal Jamali et a Knowledge and Attitude Towards Cardiopulmonary Resuscitation Among Doctors of a Tertiary Care Hospital in Karachi)
- XXIV. <u>Kila T</u>, <u>Yockopua S</u> .Knowledge of cardiopulmonary resuscitation among doctors at the Port Moresby General Hospital, <u>P N G Med J</u>. 2012 Mar-Dec;55(1-4):76-87
- XXV. Vidhu Bhatnagar et al, Cardiopulmonary Resuscitation: Evaluation of Knowledge, Efficacy, and Retention in Young Doctors Joining Post graduation Program, Anesthesia: Essays and Researches | Volume 11 | Issue 4 | October-December 2017